

School No. 4

2018-2019

Total students: 598

Economically Disadvantaged: 12.0%

Students with Disabilities: 10.0%

English Learners: 8.7%

County: Bergen

District: Fort Lee School District Principal: Mr. Patrick Ambrosio 1193 ANDERSON AVE FORT LEE, NJ 07024-1761 http://flboe.com/

201-585-4650

Grades offered: KG-06

Student to Teacher Ratio: 13:1

Teacher Average Experience (years):13.2

School Highlights Reported by the District



- Created and developed, with PTA support, a meaningful and educational after-school club activities that include: STEAM Club, Chess Club, Art Club, and Theatre Club.
- Created and implemented, in partnership with our PTA, a series of informative, multi-cultural events, to expose our student population to other cultures represented within our community.
- School No. 4 has developed a Mindfulness initiative that has been embedded within our school culture to ensure the social and emotional well-being of our students.

How did students perform on assessments?

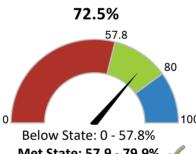
Are students at risk?

Q

Students that met or exceeded expectations on statewide assessments

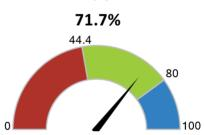
Students that were absent for 10% or more of days enrolled

English Language Arts



Met State: 57.9 - 79.9%
Met Goal: 80 - 100%

Math

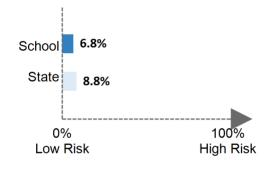


Below State: 0 - 44.4%

Met State: 44.5 - 79.9%

Met Goal: 80 - 100%

Chronic Absenteeism



How does student growth compare to other students?

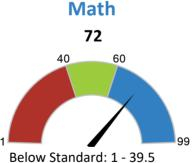
Median Student Growth Percentile

Each student gets a **student growth percentile** from 1 to 99 for English (4th to 8th grade) and Math (4th to 7th grade) that explains their progress compared to students who had similar test scores in the past. If the student growth percentiles for all students in the school are ordered from smallest to largest, the **median student growth percentile** is the percentile in the middle of that list.

English Language Arts



Met Standard: 40 - 59.5 Exceeds Standard: 60 - 99



Below Standard: 1 - 39.5 Met Standard: 40 - 59.5 Exceeds Standard: 60 - 99

How to use this report?





Start Conversations with school community members and ask questions. Use our <u>guides</u> for suggestions.



Engage with your school communities to identify where schools are doing well and where they can improve.



www.state.nj.us/education

www.njschooldata.org



reportcard@doe.nj.gov