

SCHOOL NO. 3

2017-2018

Total students: 579

Economically Disadvantaged: 15.0%

Students with Disabilities: 5.7%

English Learners: 19.0%

County: BERGEN

District: Fort Lee School District Principal: MR. BERMAN 2405 SECOND STREET FORT LEE, NJ 07024 http://flboe.com/

(201)585-4640

Grades offered: KG-06

Student to Teacher Ratio: 13:1

Teacher Average Experience (years): 12.2

School Highlights Reported by the District

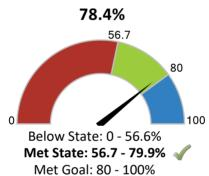
- School 3 uses technology extensively in our instructional program.
- School 3 offers extensive after-school activites including robotics, chess, zumba, yoga, art, and theater.
- School 3 collaborates with the Fort Lee High School Academy of Theater Arts to produce a major musical production each

How did students perform on assessments?

Are students at risk?

Students that met or exceeded expectations on statewide assessments

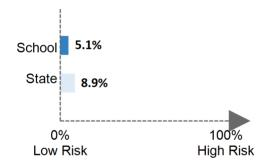
English Language Arts



Math 63.4% 80 Below State: 0 - 44.9% Met State: 45 - 79.9%

Students that were absent for 10% or more of days enrolled

Chronic Absenteeism



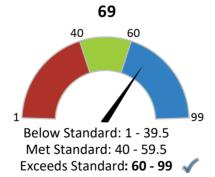
How does student growth compare to other students?

Median Student Growth Percentile

Each student gets a student growth percentile from 1 to 99 for English (4th to 8th grade) and Math (4th to 7th grade) that explains their progress compared to students who had similar test scores in the past. If the student growth percentiles for all students in the school are ordered from smallest to largest, the median student growth percentile is the percentile in the middle of that list.

English Language Arts

Met Goal: 80 - 100%





Below Standard: 1 - 39.5 Met Standard: 40 - 59.5 Exceeds Standard: 60 - 99

How to use this report?



Learn More about this school by viewing the detailed report.

- **Start Conversations** with school community members and ask questions.
- Engage with your school communities to identify where schools are doing well and where they can improve.